



4860

Standard Electronic Voltage Dividers





GENERAL

The 4860 series (control unit and capacitive HV divider with compressed gas and air capacitors) high precision standard voltage divider is used as a variable comparison standard in the differential method (bridge) measurement of high voltage instrument transformers.

The special active guard controlled design of this divider set results in highest accuracy.

This standard voltage divider is ideal for integration with the 2767 or 2769 test set in a full remote controlled instrument voltage transformer test system.

STANDARD VOLTAGE DIVIDER ARRANGEMENT

High voltage divider unit

The high voltage divider unit comprises a capacitive high voltage divider (compressed gas standard capacitor C1 and air capacitor C2) and an electronic device in series, constituting a variable electronic divider (see system diagram). Capacitive voltage divider C1/C2 divides the primary voltage U_{prim} to voltage U1, which the electronic device matches to the required secondary voltage U_{sec} . Voltage instrument transformers of less than 1 kV primary voltage can be connected directly to the electronic system via the adaptor box supplied with the divider.

Electronic device

The main components of this system are an input amplifier and a guard-potential control (up to 1010 V), an electronic divider and a power amplifier with the output stage. The instrument is protected against setting errors, overvoltages and short-circuits. Errors message are indicated on the dot matrix display.

FEATURES

- Universal comparison standard for any transformer ratios within a wide voltage range
- Very accurate voltage divider ratio (± 50 ppm ± 0.1 min)
- Max. measurement voltage is dependent only on rated voltage of compressed gas capacitor
- For voltages less than 1000 V the electronic device can be used without additional divider
- Easy handling
- Suitable for all Tettex (2767, 2765, 2711/22 and 2711/23) and many other manufacturers' transformer test sets
- Direct replacement of earlier series 4850
- Existing compressed gas capacitors can generally be equipped to form a complete system.
- Complete system is certifiable
- Remote control possibility via IEEE 488 or RS 232C interface
- Upgradeable to an automatic test system by combination with a type 2767
- A more cost-effective solution than inductive voltage standard transformers, especially for high rated voltage systems.

a brand of HAEFELY

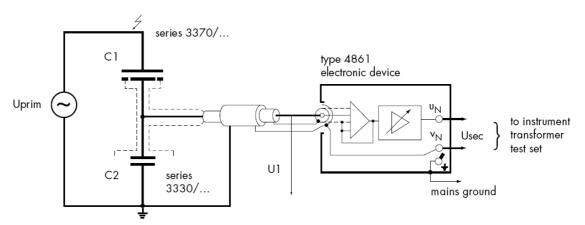


Haefely is a subsidiary f Hubbell Incorporated

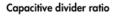




BASIC TEST SET-UP



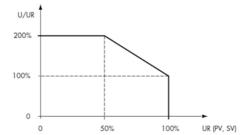
Measurement circuit with capacitive divider for > 1 kV primary voltage



$$CR = 1 : \frac{C1 + C2}{C1} = 1 : \frac{Uprim}{U1}$$

Excitation

$$\frac{U}{UR} = \frac{Uprim}{PV} = \frac{Usec}{SV}$$



Legend for abbreviations used

PVPrimary rated voltage SV Secondary rated voltage CR Capacitive divider ratio (C-Ratio)

Primary voltage U_{prim}

Secondary voltage U_{sec}

U1 Electronic divider input voltage U Test voltage (primary or secondary) UR Rated voltage (primary or secondary) U/UR

Excitation

ELECTRONIC STANDARD VOLTAGE DIVIDER

Series 4860 standard systems

Туре	Measurement range (U _{prim})	C1 Type (gas) [Serie/pF/kV]	C2 Type (air) [Serie/pF]	Divider ratio CR
4861	1 1010 V*	-	-	1:1*
4861/100	1 100 kV	3370 NK/100/100	3330/9900	1:100
4861/200	1 100 kV	3370 NK/100/200	3330/9900	1:100
4601/200	2 200 kV	3370 NK/100/200	3330/10000 + 3330/9900	1:200
4861/300	1 100 kV	3370 NK/50/300	3330/4950	1:100
4861/300	3 300 kV	3370 NK/50/300	3330/10000 + 3330/4950	1:300
4861/400a	4 400 kV	3370 NK/50/400	3330/10000 + 3330/9950	1:400
4861/400b	1 100 kV	3370 NK/50/400	3330/4950	1:100
4001/4000	4 400 kV	3370 NK/50/400	3330/10000 + 3330/9950	1:400
4861/600a	6 600 kV	3370 NK/33.3/600	3330/10000 + 3330/9946	1:600
4861/600b	1 100 kV	3370 NK/33.3/600	3330/3296	1:100
4001/0000	6 600 kV	3370 NK/33.3/600	3330/10000 + 3330/9946	1:600
4861/800a	8 800 kV	3370 NK/50/800	3 x 3330/10000 + 3330/9950	1:800
4861/800b	1 100 kV	3370 NK/50/800	3330/4950	1:100
4601/6000	8 800 kV	3370 NK/50/800	3 x 3330/10000 + 3330/9950	1:800

^{*} range covered by any other type e.g. 4861/300





Haefely is a subsidiary of Hubbell Incorporated.





TYPE 4861 STANDARD VERSION

This version has up to two fixed voltage divider ratios set by TETTEX Instruments, which the user cannot change. The complete standard voltage divider is therefore certifiable.

TYPE 4862 CUSTOMIZED VERSION

The user can set two ratios and change them whenever needed. This standard divider is not certifiable.

TECHNICAL SPECIFICATION

Electronic system types 4861

Input

	Max. input voltage U1	1010 V
	Input resistance	> 10 G Ω
	Input capacitance	< 0.1 pF
	Measurement signal	
	frequency	45 65 Hz
		(16 2/3 Hz on request)
	Max. guard capacitance	
	(for guard potential control)	10 nF
Oı	utput	
	Max. output voltage Usec	250 V
	Max. power output for	
	U/UR = 100%	5 VA
	Max. output current for	
	Usec 50 V	0.4 A
	Max. load capacitance	10 nF

System parameters

■ Direct input range

Rated primary voltage PV

■ With capacitive divider	(0.010 1.010) x 1/CR [kV]
Adjustment factors	x1, x1/3, x1/3
Rated secondary voltage SV	
Input range	5 250 V
Adjustment factors	x1, x1/ 3,x1/3
Capacitive divider ratio CR	
Input range	1 : 1 1 : 10
■ Resolution	1.10

Important!

Max. measurement voltage = max. permissible rated voltage of compressed gas capacitor.

General data

Power supply	230/115 V, 50/60 Hz
Power requirement	approx. 100 VA
 Storage and transport temperature 	– 20+ 70° C
■ Dimensions (W x H x D)	500 x 310 x 470 mm (19.7 x 12.2 x 18.5)
Weight	34 kg (74.8 lb)

Frror limits

Intrinsic error (electronic device)

In operating range	20 200 % U/UR
Test frequency	50 or 60 Hz ±1%
At reference conditions	± 50 ppm ± 0.1 min
At rated operating conditions	± 100 ppm ± 0.2 min
D ()	

Reference and rated operating conditions according to IEC 359, class I.

Additional errors

With extended operating range	
5 20% U/UR	± 50 ppm; ± 0.1 min
1 5% U/UR	± 100 ppm; ± 0.2 min

■ With extended frequency range 45 ... 65 Hz ± 50 ppm; ± 0.1 min

With capacitive divider

- C-divider calibrated and supplied by TETTEX Instruments as per standard system table: no additional errors
- Existing type 4850 electronic device replaced by type 4861: no additional errors
- System calibrated and commissioned by TETTEX Instruments on customer's premises: additional errors on enquiry

Series 3370 gas capacitors (C1)

Technical specification as in leaflets of 3370 and 3380. The low-voltage connection is provided with a triaxial socket for use of the capacitor as a capacitive voltage divider (series 3370). Optional triaxial/coaxial adaptor no. 008140-72 enables C/tan δ measurements.

Series 3330 air capacitors (C2)

Max. operating voltage (rms)	1000 V	
Capacitance values	1900 10'000 pF	
■ Dimensions (L x W x H)	360 x 360 x 450 mm (14.2 x 14,2 x 17.7 in)	
■ Weight	2000 pF \approx 24 kg (52.8 lb) 4000 pF \approx 27 kg (59.4 lb) 5000 pF \approx 29 kg (63.8 lb)	









0.010 ... 1.010 kV

10000 pF \approx 35 kg (77.0 lb)



ORDER SPECIFICATION

■ Including RS 232C interface

Standard supply

Standard voltage divider as per standard system type series 4860, comprising:

Electronic device	Type 4861
Compressed gas capacitor*	series 3370 NK
Air capacitors	series 3330
Adaptor box for direct connection,	no. 014235-00
Measuring cable, 10 m	no. 014107-00
Measuring cable, 1.5 m	no. 013685-00
Measuring cable, 0.5 m	no. 014108-00
Ground cable, 16 mm2, 10 m	no. 016351-00
Power cable	
Power voltage (please specify with order)	230 or 115 V, 50/60 Hz

^{*}The compressed gas capacitor has to be ordered separately.

type 4861/2

Options

■ IEEE 488 interface	type 4861/1
 Cable data-links for: IEEE 488 interface, 4m RS 232C interface, 3m RS 232C interface 	type 5993 type 5991
(fibre optic data-link)	type 5992
■ Triax/coax adapter	no. 008140-72

for compressed gas capacitor (for C/tan δ measurement)

Replacement of series 4850 electronic device by type 4861

The connections are compatible with the existing unit. Determine and set the capacitiv divider ratio.

IMPORTANT

Adaption and commissioning of the standard voltage divider by TETTEX Instruments is essential to ensure its required accuracy.

www.tettex.com

Europe, Asia, South & Central America, Australia Haefely Test AG Birsstrasse 300 4052 Basel Switzerland

***** + 41 61 373 4111 + 41 61 373 4912 sales@tettex.com

China (Sales & Service Office) Haefely Test AG - Beijing Office 8-1-602, Fortune Street No. 67, Chaoyang Road, Chaoyang District Beijing, 100025 P. R. China ***** + 86 10 8578 8099

+ 86 10 8578 9908 sales@haefely.com.cn

North America Hipotronics Inc. 1650 Route 22 PO Box 414 Brewster, NY 10509 USA ***** + 1 845 279 3644

+ 1 845 279 2467 sales@hipotronics.com







